










√ Achievable surface roughness Rz<1μm / Ra<0,16 μm

Application

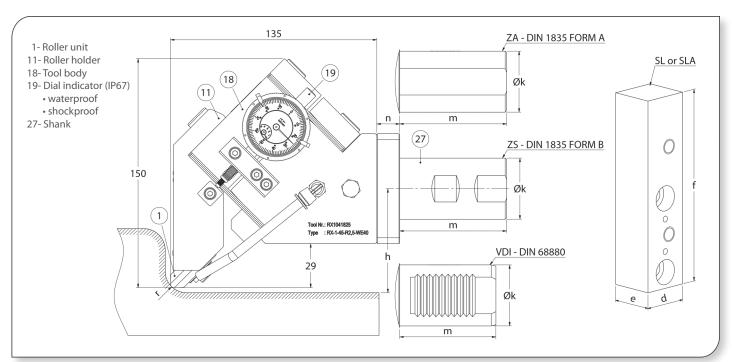
- Tools burnish contours, radii, cylindrical, spherical, tapered and flat surfaces.
- · Provide time saving through a high processing power and speed.
- Provide surface hardness and at low rate calibration (measurement accuracy).
- Easy to change the spare parts.
- Short process time. No sawdust.
- Needs min. lubrication (oil or emulsion),





RX-45 Processing properties and parameters							
Processable surfaces	Cylindrical and radii up to the face						
Machinable materials	low and midlevel strength						
Circumferential speed	max. 300 m/min.						
Feed rate	max. 1 mm/rev.						
Rolling share	up to 0,03 mm						
Rolling force	max. 4000 Newton						
Pre-machining roughness	$Rz = 5 - 30 \mu m$						
Coolant	Oil or emulsion						

RX-45H Processing properties and parameters								
Processable surfaces	Cylindrical and radii up to 75°							
Machinable materials	High strength							
Circumferential speed	max. 300 m/min.							
Feed rate	max. 1 mm/rev.							
Rolling share	up to 0,03 mm							
Rolling force	max. 10000 Newton							
Pre-machining roughness	$Rz = 5 - 30 \mu m$							
Coolant	Oil or emulsion							



RX tools are avaliable for deep rollig applications. Please ask.

Technical features and advantages

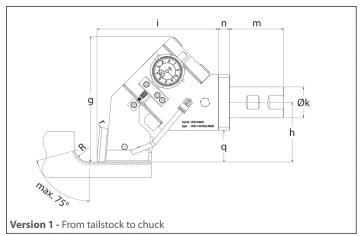
- Burnishing different sizes with same tool.
- Used on CNC, universal and lathe machines with copy systems.
- Tool design allows either right or left hand operation.
- Don't require settings and when the tool is fixed to the machine, it is ready to use.
- Roller burnishing force is adjustable, so it is possible to achieve high quality and standard roughness values.
- Spring system apply rolling force consistently. So it provides high quality and standard work flow.
- Shoulders and other edges is possible up to the end.
- Burnishing all kinds of metallic materials up to the tensile strength of 1400N/mm² and to the hardness 42-45 HRC.

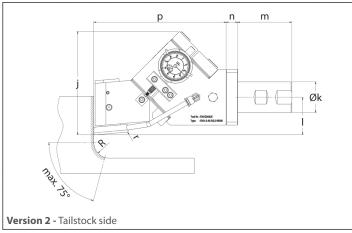
Single Roller Burnishing Tools

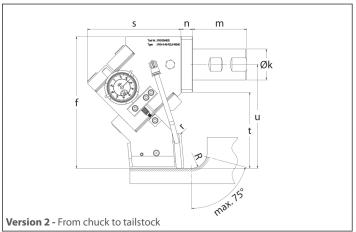


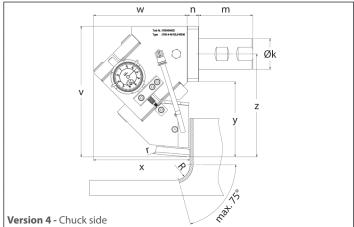
Tool structure

- Tools consist of a connecting shank, precision body, roller head and a dial indicator which shows rolling force.
- Dial indicator is IP67 protected and has a waterproof-shockproof structure.
- Square, cylindrical or VDI shanks are available.



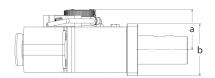






Dimensions

Tool	Dasian	Chaule		ight	7	Versi	ion 1		Ve	rsio	n 2	,	Versi	ion 3	3		Ve	rsio	n 4		
type	Design	Shank	а	b*	g	h	i	q	j	Т	р	f	s	t	u	٧	W	Х	z	у	n
		all types	56	72	163	77	157	41	134	49	172	171	122	98	134	170	122	125	133	97	15
DV	45	VDI40		83																	-
RX	45H	VDI50		100																	
		VDI60		123			165				177		129								



There is not "n" size at square shank tools.

Product selection

Tool selection (complete)								Spare roller unit			
			Shank								
Tool	Dociem	Vorsion	Roller	VDI	Cylin	drical	Sqı	uare	Tool	Dosian	Roller
type	Design	Version	radii	DIN69880	DIN1835 A	DIN1835 B	SL	SLA	type	Design	radii
			(R*)	(Øk x m)	(Øk x m)	(Øk x m)	(d x e x f)	(d x e x f)			(R*)
	45	1	0,8 1,2	VDI30(Ø30x55)	ZA32(Ø32x60)	ZS32(Ø32x60)				45	0,8 1,2
RX	45H	1 2 3 4	1,6 2,5 4,0 6,0	VDI40(Ø40x63) • VDI50(Ø50X78) • VDI60(Ø60x94)	ZA40(Ø40x70) • ZA50(Ø50x80) • ZA63(Ø63x90)	ZS40(Ø40x70) 2S50(Ø50x80) ZS63(Ø63x90)		SLA25(25x60x130) SLA32(32x60x130)	RX	45H	1,6 2,5 4,0 6,0

* Roller Radii max. R4,0 is possible for RX-45 type. All dimensions in mm.

How to order | Order samples

RX-45H-1-R2,5-VDI40 Single roller burnishing tool	RX-45H-R2,5 Roller unit
---	-------------------------









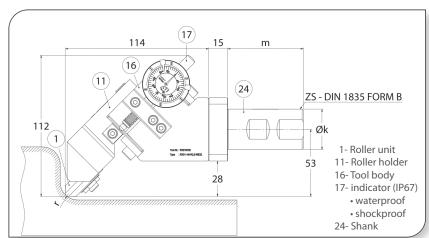


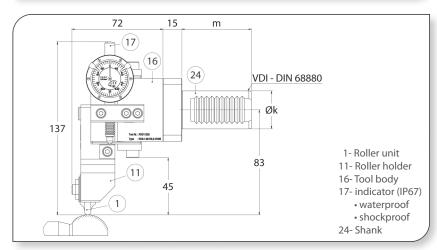


Spherical surfaces, contours, radii, fillets and groove flanks

√ Achievable surface roughness Rz<1μm / Ra<0,16 μm









RXS-45 Processing properties and parameters								
Processable surfaces	Cylindrical and radii up to the plane face							
Machinable materials	low and midlevel strength							
Circumferential speed	max. 300 m/min.							
Feed rate	max. 0,8 mm/rev.							
Rolling share	up to 0,02 mm							
Rolling force	max. 4000 Newton							
Pre-machining roughness	Rz = 5 - 20 μm							
Coolant	Oil or emulsion							

Application

- Tools burnish spherical surfaces, contours, cylindrical surfaces with connecting radius up to the flat surface, groove flanks, tapered and flat surfaces.
- Process is done in one pass after pre-machining.
- Provide surface hardness and at low rate calibration (measurement accuracy).

Technical features and advantages

- Burnishing different sizes with same tool.
- Used on CNC and Universal lathe machines.
- Tool design allows either right or left hand operation.
- Don't require settings and when the tool is fixed to the machine, it is ready to use.
- Roller burnishing force is adjustable, so it is possible to achieve high quality and standard roughness values.
- Spring system apply rolling force consistently.
 So it provides high quality and standard work flow.
- Shoulders and other edges is possible up to the end.
- Burnishing all kinds of metallic materials up to the tensile strength of 1400N/mm² and to the hardness 45 HRC.
- Easy to change the spare parts.
- Short process time.
- Needs min. lubrication (oil or emulsion).
- No sawdust.

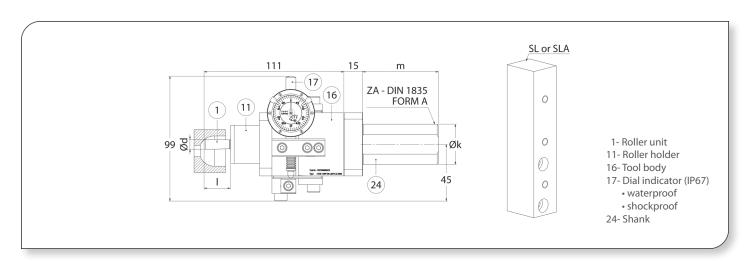
RXS-90 Processing properties and parameters								
Processable surfaces	Spherical surface and contours							
Machinable materials	low and midlevel strength							
Circumferential speed	max. 300 m/min.							
Feed rate	max. 0,8 mm/rev.							
Rolling share	Up to 0,02 mm							
Rolling force	max. 4000 Newton							
Pre-machining roughness	Rz = 5 - 20 μm							
Coolant	Oil or emulsion							

Single Roller Burnishing Tools



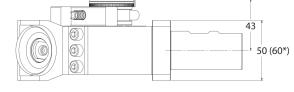


erties and parameters
Spherical holes, groove flanks, circular ring areas
low and midlevel strength
max. 150 m/min.
max. 0,4 mm/rev.
up to 0,02 mm
max. 4000 Newton
Rz = 5 - 20 μm
Oil or emulsion



Tool structure

- Tools consist of a connecting shank, precision body, roller head and a dial indicator which shows rolling force.
- Dial indicator is IP67 protected, has a waterproof-shockproof structure.
- Square, cylindrical or VDI shanks are available.



*60: for the tools with Ø40 mm VDI and cylindrical shank.

Product selection

	Tool selection (complete)							Sp	unit		
			Shank								
Tool	Design	Version	Roller	VDI	Cylin	drical	Squ	uare	Tool	Design	Roller
type	Design	version	radii	DIN69880	DIN1835 A	DIN1835 B	SL	SLA	type	Design	radii
			(R*)	(Øk x m)	(Øk x m)	(Øk x m)	(d x e x f)	(d x e x f)			(R*)
	45		0,8 1,2	VDI20(Ø20x40)	ZA20(Ø20x50)	ZS20(Ø20x50)	SL16(16x30x120)	SLA16(16x60x120)		45	0,8
RXS	90	1	1,6 2,5 4,0	VDI25(Ø25x48) VDI30(Ø30x55)	ZA25(Ø25x56) ZA32(Ø32x60)	ZS25(Ø25x56) ZS32(Ø32x60)	· • ·	SLA20(20x60x120) SLA25(25x60x120)	RXS	90	1,6 2,5 4,0
			(Ødxl)	VDI40(Ø40x63)	ZA40(Ø40x70)	ZS40(Ø40x70)	SL32(32x30x120)	SLA32(32x60x120)			(Ødxl)
	90P		08x20							90P	08x20
			11x30								11x30

All dimensions in mm.

How to order | Order samples

RXS-45-1-R2,5-ZS32 Single roller burnishing tool	RXS-45-R2,5 Roller unit		
RXS-90-1-R2,5-VDI30 Single roller burnishing tool	RXS-90-R2,5 Roller unit		
RXS-90P-1-8x20-ZA32 Single roller burnishing tool	RXS-90P-8x20 Roller unit		