TM-ELEGANCE

APPEALING & INEXPENSIVE

Guaranteed to meet a wide range of customer requirements

Completely assembled delivery* – ready for use right away



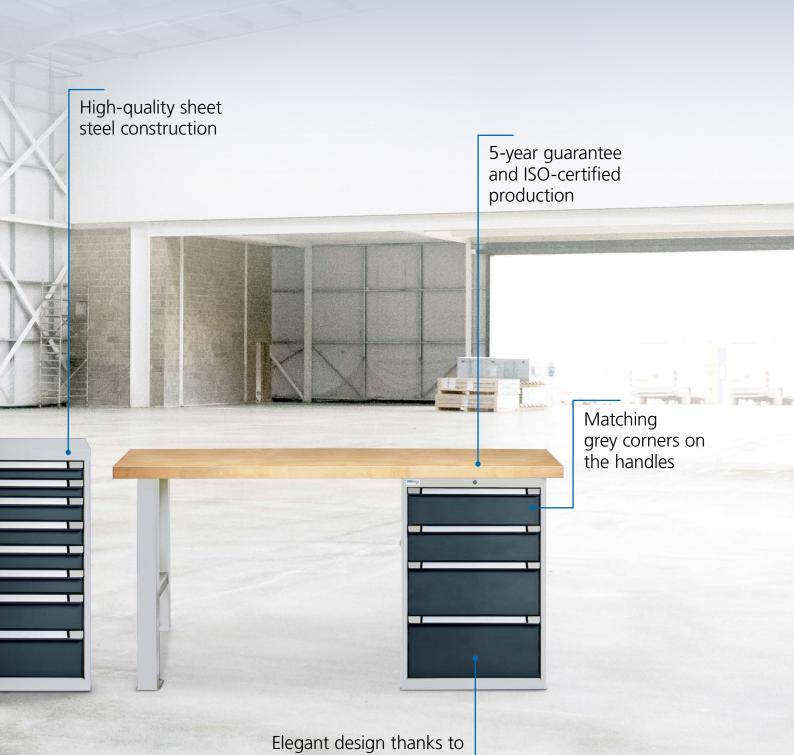






Drawer cabinets with full extension





the colour combination of light

grey and anthracite grey

Light grey: RAL 7035 (housing/frames) **Anthracite grey:** RAL 7016 (fronts/doors)

Drawer cabinets and utility trolleys

- + Load capacity of 400 to 4000 kg with an evenly distributed load
- + Drawer load capacity of 75 kg
- + Drawer handle with large labelling area
- + Drawer usable areas: Width $805 \,\mathrm{mm} = 0.42 \,\mathrm{m}^2$, $1005 \,\mathrm{mm} = 0.54 \,\mathrm{m}^2$
- + Full drawer extension
- + KEY Lock our standard locking system with 2 keys

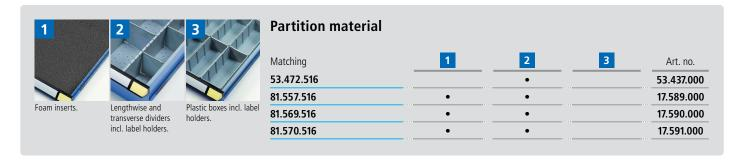


26





Fittings	Width mm	Depth mm	Height mm	kg	Art. no.
6 drawers (2×100, 2×150, 2×200 mm)	805	695	1000	4000	53.472.516
7 drawers (2×75, 2×100, 1×150, 2×200 mm)	805	695	1000	4000	81.557.516
9 drawers (2×75, 6×100, 1×150 mm)	805	695	1000	4000	81.569.516
7 drawers (5×100, 2×200 mm)	1005	695	1000	4000	81.570.516
Utility trolley					
3 storage surfaces (2 permanently mounted, 1 height-adjustable) 1 raised edge with ribbed mat, 1 push handle (chrome-plated), 2 fixed and 2 swivel castors made of rubber with locking brake (Ø 100 mm)	565	725	810	75	84.118.200



Workbenches and compact workbenches

- + Load capacity of 360 to 1500 kg with an evenly distributed load
- + Workbench leg assemblies made of square tubing 50 × 50 mm
- + Workbench frame made from steel profile 40 × 40 mm
- + Mounting brackets for floor screw connection and height adjustment can be retrofitted
- + Workbench top, multiplex 40 mm
- + Full drawer extension
- + Drawer usable areas $500 \times 600 \,\mathrm{mm} = 0.30 \,\mathrm{m}^2$
- + Drawer load capacity of up to 75 kg

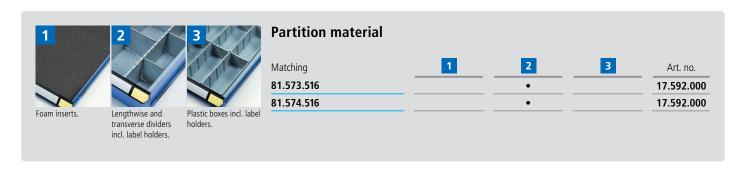




TM-ELEGANCE – Appealing & inexpensice



Fittings	Width mm	Depth mm	Height mm	kg kg	Art. no.
2 workbench leg assemblies	1500	700	840	600	51.048.020
and multiplex top (40 mm)	2000	700	840	360	51.050.020
1 workbench leg assembly, 1 drawer cabinet with 4 drawers	1500	700	840	1500	81.573.516
i workbelich leg assembly, i drawer cabillet with 4 drawers					
(2×150, 2×200 mm) and multiplex top (40 mm) Mobile workbenches	2000	700	840	800	81.574.516
(2×150, 2×200 mm) and multiplex top (40 mm)	2000	700	840 975	800	81.574.516 52.193.020













Compact workbenches					
Fittings	Width mm	Depth mm	Height mm	[kg]	Art. no.
3 drawers (3×200 mm, 65 kg), 1 adjustable shelf (galvanised, 30 kg), 1 door (600 mm), 1 push handle and 2 fixed and 2 swivel castors with locking brakes (solid rubber, Ø 100 mm) and multiplex top (40 mm)	1250	700	880	400	85.204.516
3 drawers (3 × 200 mm, 65 kg), 1 adjustable shelf (galvanised, 30 kg), 1 door (600 mm) and leg assemblies with height compensation and multiplex top (40 mm)	1500	700	840	1000	85.203.516
3 drawers (3×200 mm, 65 kg), 2 adjustable shelves (galvanised, 30 kg), 2 doors (600 mm) and leg assemblies with height compensation and multiplex top (40 mm)	2000	700	840	1000	85.207.516
2 drawers (2 x 200 mm, 75 kg), 2 adjustable shelves (galvanised, 60 kg), 2 doors (500 mm), 1 push handle and 2 fixed and 2 swivel castors with locking brake (solid rubber, Ø 100 mm) and multiplex top (40 mm)	1500	700	1030	600	53.711.516





Hinged and sliding door cabinets

- + Can be expanded and adjusted at any time by adding modules
- + Load capacity of 500 to 4000 kg with an evenly distributed load
- + Solid sheet hinged doors with rotary-type security lock
- + Solid sheet sliding doors, double folded and reinforced with KEY Lock including 2 keys
- + Galvanised adjustable shelves with 60 to 75 kg load capacity
- + Drawer load capacity of 75 kg













Art. no. **58.749.516**



Art. no. **58.747.516**

Hinged door cabinets					
Equipment / model	Width mm	Depth mm	Height mm	kg	Art. no.
A - dividable abolica (CO lin)	1000	400	1950	500	82.947.516 62.487.516
4 adjustable shelves (60 kg)	1000	500	1950	500	
Powered hinged door cabinets					
2 power strips with On/Off switch, mounted on side panel, 4 adjustable sh	nelves (60 kg)				
DE/AT/NL (Schuko, 2×5-socket 230 V)	1000	580	1950	500	53.203.516
CH (2×4-socket 230V*)	1000	580	1950	500	53.204.516
FR/BE (2×5-socket 230V)	1000	580	1950	500	53.205.516
GB/IR (2×5-socket 230V)	1000	580	1950	500	85.241.516
TM Modular drawer storage wall			* Incl. therr	mal fuse accord	ing to CH-regulation
TM Modular drawer storage wall					
Pallet base (without front panel), 2 adjustable shelves (75 kg), 6 drawers $(2 \times 100, 2 \times 150, 2 \times 200 \text{ mm})$	805	695	2100	1000	53.598.516
Sliding door cabinets					
2 (1000	400	1000	500	58.747.516
2 adjustable shelves (60 kg)	1000	500	1000	500	58.756.516
Andreas lands and the control of the	1000	400	1950	500	58.748.516
4 adjustable shelves (60 kg)	1000	500	1950	500	58.749.516

Clothes lockers

- + Solid sheet hinged doors including 2 keys
- + Adjustable and pull-out shelves adjustable according to requirements
- + Storage option according to DIN 4547-2011
- + Load capacity of up to 500 kg with an evenly distributed load
- + KEY Lock locking system or rotary-type security lock











Art. no. **53.079.516**

Clothes lockers

Equipment per compartment	Width mm	Depth mm	Height mm	Compart- ments	Art. no.
1 solid sheet hinged door (right-hinged, fulcrum pin stored),	900	500	1800	3	53.259.516
1 hat rack (25 kg), 1 clothes rack (3 hooks), 1 towel holder, KEY Lock, ventilation slits (on housing cover/base)	1200	500	1800	4	53.260.516

Clothes locker with hinged doors

2 solid sheet hinged doors, 4 adjustable shelves (galvanised, 60 kg),
1 clothes rack (3 hooks), rotary-type security lock

1000

500

1950

1

53.079.516



Versatile locking systems

Cylinder locks, number combination locks, coin deposit locks, locking systems for padlocks and other locking systems are available on request.



35



Fittings	Width mm	Height mm	Height mm	kg	Art. no.
Safe-Clean With roller shutter, perforated rear panel (usable height 900 mm) 3 waste bins made of polypropylene (60 l)	1005	580	2120	400	85.346.020
Easy-Clean Open, perforated rear panel (usable height 900 mm) 3 waste bins made of polypropylene (60 l)	1005	500	1770	400	85.345.020
Smart-Clean 1 adjustable shelf, perforated rear panel (usable height 700 mm) 2 waste bins made of polypropylene (60 l), spray can holder and paper roll holder	715	710	1600	400	69.981.020









Workshop Trolley PRO

Improved equipment, more functions and increased ergonomics: The **Workshop Trolley PRO** – from our **TM WORKMAN product line** – offers you even more benefits with its sturdy and high-quality steel plate construction, a chrome steel and plastic storage surface and soft-close drawers. The perfect solution for any professional or private workshop.











- + Additional storage space and work surfaces
- + Optimum load capacities of 40 kg per drawer and a load capacity of 250 kg for the castors
- + Robust, ergonomic push handle
- + Full mobility thanks to the smooth-running fixed and swivel castors (two of each) in solid rubber
- + Perfect work safety thanks to locking device that prevents unintentional opening in transport
- + Optional accessories, such as plastic boxes and extensive accessories for hanging on the perforated side panel*

Workshop Trolley PRO Fittings	Width mm	Height mm	Height mm	kg	Art. no.
Cover made of chrome steel and plastic, central lock including 2 keys, 6 drawers (4×75 , 1×150 , 1×200 mm, 40 kg), pair of castor supports (height 180 mm, Ø 125 mm)	850	535	955	250	80.718.502

tm-workman.com 37

Packing tables

- + Powder-coated surfaces
- + Can be expanded at any time with products from the main catalogue
- + Fast and easy assembly
- + Packing table top made of resin, 40 mm
- + Load capacity of 200 kg with an evenly distributed load
- + Load capacity of superstructures 50 kg
- + Height-adjustable packing table legs, 740 1090 mm







Packing tables					
Fittings	Width mm	Depth mm	Height mm	kg	Art. no.
2 packing table legs	1500	800	740 – 1090	200	55.790.200
2 packing table legs, 1 packing table superstructure with 2 support pillars, 1 perforated rear panel, 2 adjustable shelves (50 kg) and 10 compartment dividers	1500	800	740 – 1090	200	55.791.502
2 packing table legs, 1 packing table superstructure with 2 support pillars, 1 perforated rear panel, 2 adjustable shelves (50 kg), 10 compartment dividers, 1 paper roll holder and 1 cutter	1500	800	740 – 1090	200	55.792.502





39



OUR BEST OFFERS FOR YOU!

The use of high-quality materials, state-of-the-art machine technology and environmentally sustainable production processes, ongoing quality control and a highly motivated team of employees guarantee durability in timeless design at an impressive price/performance ratio.

Quality

Thur Metall drawer cabinets made of high-quality sheet steel with matching workbenches are favourites in industry and business. In assembly halls and workshops, in research labs, museums and hospitals, in small-parts warehouses and showrooms: Thur Metall is a must wherever tools, warehouse goods and small parts are required and offers an optimised space-saving solution for easy access.

5-year warranty

You can rely on our quality products. That's why we offer our customers a 5-year warranty on the entire range of Thur Metall products. Workbench tops and electronic parts are covered by a warranty period of 1 year.

Certified production

Manufacturing of Thur Metall products is based on the following standard principles:

ISO 9001: Quality management.

ISO 14001: Environment management system.

ISO 45001: Occupational health and safety management

system.

We guarantee high-quality surfaces

Using the latest powder coating technology for high abrasion resistance.

Only available from the specialist trade



